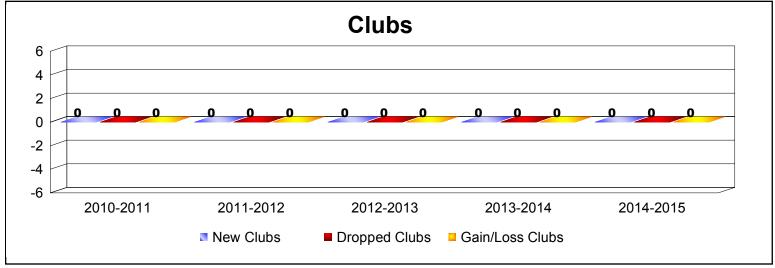
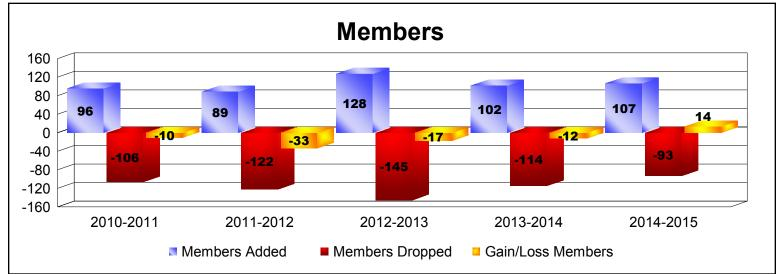
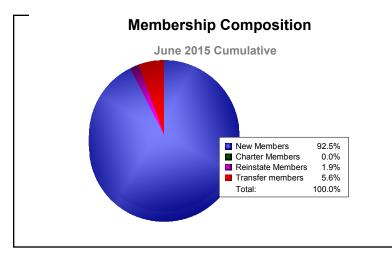
District 112 B

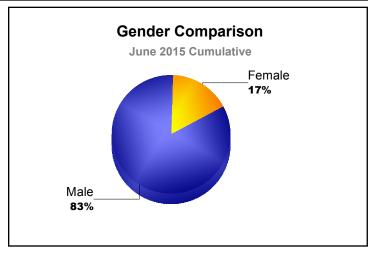
As of June 2015 Cumulative

Year	New Clubs	Dropped Clubs	Gain/ Loss Clubs	New Members	Charter Members	Reinstate Members	Transfer Members	Total Member Added	Total Members Dropped	Gain/ Loss Members
2010-2011	0	0	0	93	0	2	1	96	-106	-10
2011-2012	0	0	0	83	0	1	5	89	-122	-33
2012-2013	0	0	0	120	0	2	6	128	-145	-17
2013-2014	0	0	0	96	0	2	4	102	-114	-12
2014-2015	0	0	0	99	0	2	6	107	-93	14
Average	0	0	0	98	0	2	4	104	-116	-12









MBR0065 Page 1 of 1 7/23/2015 9:09:06AM